Robo Direct, September 2006



Front Office & Trey's desk




Front Office



Tyler's Desk & Aquarium



Steve's Desk



Front Office



Office facing outside



The "Robo-Fan"



Customer waiting area



Breakroom's new cabinets



Breakroom



Bathroom




Bathroom showing automatic trash can (IR)






Parts Department



Parts Department w/Einstein on right wall



Used Parts Section



Test Lab 1




Test Lab 1



Test Lab 1 with "Hidden Docking Station" setup



Test Lab 1: RM Hoods Storage



Test Lab 1 showing hand-painted banner from 2002-2003 trade shows



Preventive Maintenance Parts & Tools (for retail sale)




Beta/Lab Bench for beta testing and technical lab work




Storage Room



Holding conveyor - for pending service bots






Both service conveyors Blue side on left, Red side on right (each tech assigned a specific side)



Service Conveyors



Service Area with workbench and tool shelves with magnetic bars



Packing & Shipping



Packing & Shipping with outgoing conveyor on right (all outgoing packages)



Outgoing Conveyor with Used RM Hood Storage above and Base storage below Husq Automower shown on bottom right